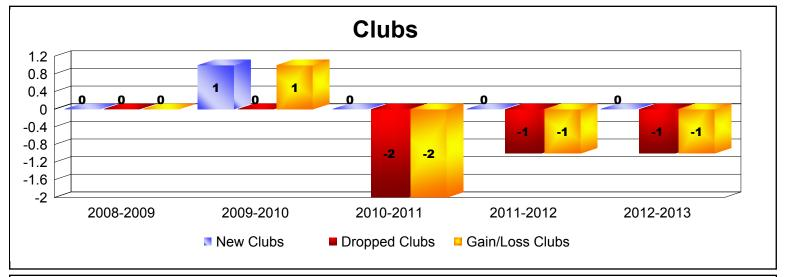
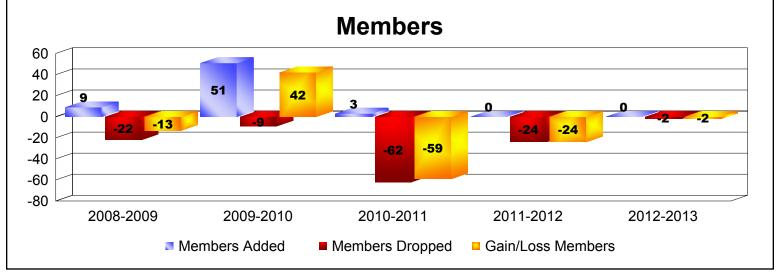

Disbanded Districts

As of June 2013 Cumulative

Year	New Clubs	Dropped Clubs	Gain/ Loss Clubs	New Members	Charter Members	Reinstate Members	Transfer Members	Total Member Added	Total Members Dropped	Gain/ Loss Members
2008-2009	0	0	0	0	0	0	9	9	-22	-13
2009-2010	1	0	1	4	47	0	0	51	-9	42
2010-2011	0	-2	-2	3	0	0	0	3	-62	-59
2011-2012	0	-1	-1	0	0	0	0	0	-24	-24
2012-2013	0	-1	-1	0	0	0	0	0	-2	-2
Average	0	-1	-1	1	9	0	2	13	-24	-11







MBR0065 Page 1 of 1 9/12/2013 11:17:56AM